Lecture 5

INTRODUCTION TO FORMAL CONCEPT ANALYSIS

CONCEPTUAL SCALING

- MANY-VALUED CONTEXTS
- WHAT IS A SCALE?
- CONCEPTUAL STRUCTURE OF MANY-VALUED
 CONTEXTS
- BUILDING A TOSCANA SYSTEM

Multi-valued Contexts

In standard language the word "attribute" refers not only to properties which an object may have or not: attributes like "color", "weight", "sex", or "grade" have values. We call them many-valued attributes in contrast to the one-valued attributes considered so far. (DIN 2330 calls many-valued attributes Merkmalarten.)

Def.: A many-valued context (G, M, W, I) consists of sets G, M and Wand a ternary relation I between G, M and W (i.e., $I \subseteq G \times M \times W$) for which it holds that

 $(g, m, w) \in I$ and $(g, m, v) \in I$ always implies w = v.

Multi-valued Contexts

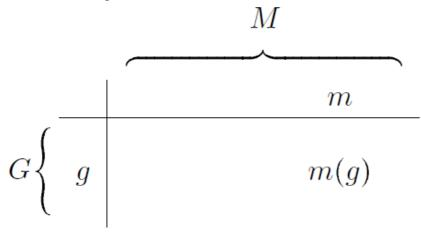
- The elements of
 - \blacktriangleright G are called *objects*, those of
 - M (many-valued) attributes and those of
 - W attribute values.
- $(g, m, w) \in I$ is read as "the attribute m has the value w for the object g".
- The many-valued attributes can be regarded as partial maps from G in W. Therefore, it seems reasonable to write m(g) = w instead of (g,m,w) ∈ I.
- $\bullet\,$ The domain of an attribute m is defined to be

 $\operatorname{dom}(m) := \{g \in G \mid (g, m, w) \in I \text{ for some } w \in W\}$

An attribute m is called complete, if dom(m) = G. A many-valued context is complete, if all its attributes are complete.

Multi-valued Contexts

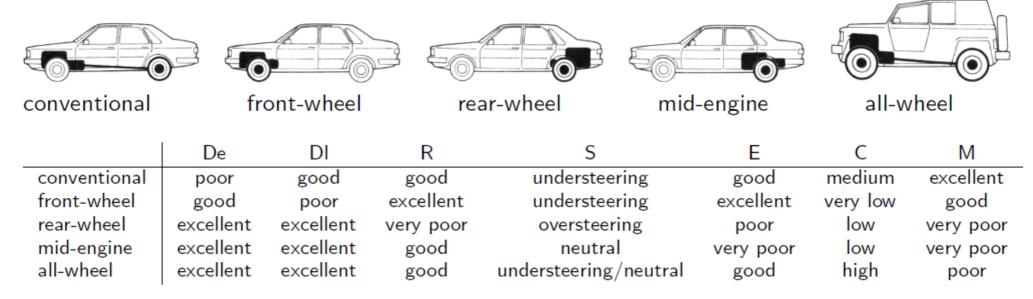
Like the one-valued contexts treated so far, many-valued contexts can be represented by tables, the rows of which are labelled by the objects and the columns labelled by the attributes:



The entry in row g and column m then represents the attribute value m(g). If the attribute m does not have a value for the object g, there will be no entry.

Multi-valued Contexts: "Drive Concepts for Motorcars"

The multi-valued context shows a comparison of the different possibilities of arranging the engine and the drive mechanism of a motorcar.¹



De := drive efficiency empty; DI := drive efficiency loaded; R := road holding/handling
properties; S := self-steering efficiency; E := economy of space; C := cost of construction;
M := maintainability;

¹Source: Schlag nach! 100 000 Tatsachen aus allen Wissensgebieten. Bl Verlag Mannheim, 1982

3

SQA

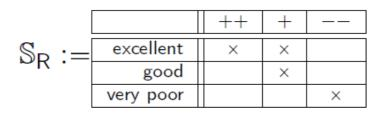
How can we assign concepts to a many-valued context?

We do his in the following way:

The many-valued context is *transformed* into a one-valued one, in accordance with certain rules, which will be explained in the following. The concepts of this *derived* one-valued context are then *interpreted* as the concepts of the many-valued context. This interpretation process, however, called *conceptual scaling*, is not at all uniquely determined. The concept system of a many-valued context depends on the scaling. This may at first be confusing but has proven to be an excellent instrument for a purposeful evaluation of data.

In the process of scaling, first of all each attribute of a many-valued context is interpreted by means of a context. This context is called *conceptual scale*.

Def.: A scale for the attribute m of a many-valued context is a (one-valued) context $\mathbb{S}_m := (G_m, M_m, I_m)$ with $m(G) \subseteq G_m$. The objects of a scale are called scale values, the attributes are called scale attributes.

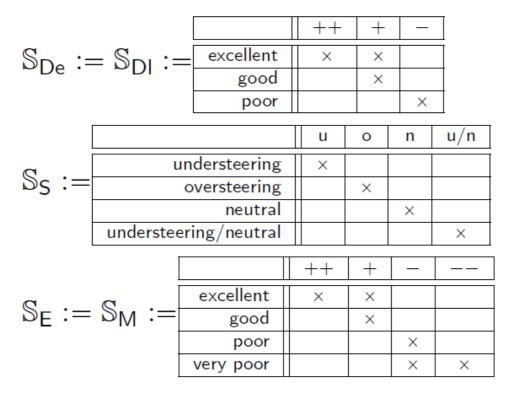


Every context can be used as a scale. Formally there is no difference between a scale and a context. However, we will use the term "scale" only for contexts which have a clear conceptual structure and which bear meaning. Some particularly simple contexts are used as scales over and over and again.

Conceptual Scaling: "Drive Concepts for Motorcars"

	De	DI	R	S	E	С	Μ
conventional	poor	good	good	understeering	good	medium	excellent
front-wheel	good	poor	excellent	understeering	excellent	very low	good
rear-wheel	excellent	excellent	very poor	oversteering	poor	low	very poor
mid-engine	excellent	excellent	good	neutral	very poor	low	very poor
all-wheel	excellent	excellent	good	understeering/neutral	good	high	poor

The following one-valued context is obtained as the derived context of the multi-valued context above, if we use the following scales:



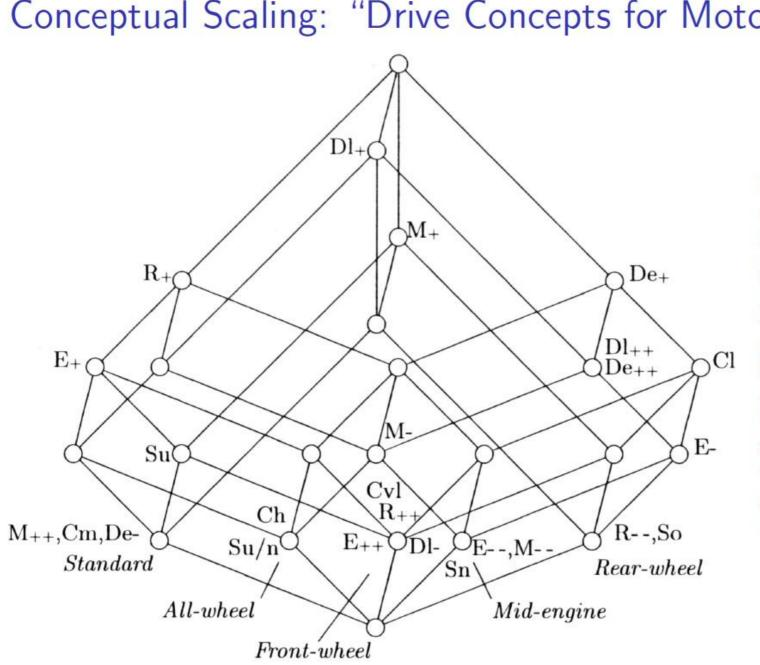
			+	+	+	
$\mathbb{S}_{R} :=$	excellent	Τ	>	<	×	
∾R ·	good	T			×	
	very poor					\times
I			vl		m	h
l			•••			
C	very low		\times	×		
$\mathbb{D}_{C} :=$	low			×		

С	:=	low		×		
		medium			×	
		high				×

Conceptual Scaling: "Drive Concepts for Motorcars"

	[De			DI			R				S			E				(2			Ν	Λ	
	++	+	—	++	+	—	++	+		u	0	n	u/n	++	+	—		vl		m	h	++	+	—	
conventional			\times		\times			Х		\times					Х					\times		×	\times		
front-wheel		×				\times	×	\times		\times				×	\times			\times	\times				×		
rear-wheel	×	\times		×	\times				×		\times					\times			\times				\times		
mid-engine	×	\times		×	\times			×				×				×	×		Х					×	\times
all-wheel	×	\times		×	\times			\times					\times		\times						\times			\times	

If we had used the scale \mathbb{S}_E for the attributes De, Dl, and R as well, the derived context would have only turned out slightly different.



De := driveefficiency empty DI := drive efficiency loaded R := roadholding/handling properties S := self-steering efficiency E := economy of space C := cost ofconstruction M := maintainability

Conceptual Scaling: "Drive Concepts for Motorcars"

In the case of *plain scaling* the derived one-valued context is obtained from the many-valued context (G, M, W, I) and the scale contexts $\mathbb{S}_m, m \in M$ as follows:

The object set G remains unchanged, every many-valued attribute m is replaced by the scale attributes of the scale \mathbb{S}_m . If we imagine a many-valued context as represented by a table, we can visualize plain scaling as follows: Every attribute value m(g) is replaced by the row of the scale context \mathbb{S}_m which belongs to m(g).

	D	е		DI		_	R-				S				E	Ξ		С			М					
conventional	ро	or		good	1	g	good		ų	nde	erst	eeri	ng		go	od	me	ediu	ım	ex	cell	ent				
front-wheel	goo	bd		poor	r	exc	celler	it	u	nde	rst	eeri	ng	e	xce	llen	t ver	y l	ow	8	goo	d				
rear-wheel	excel	lent	ex	celle	nt	ver	у ро	or	C	over	ste	erir	١g		ро	or		ow		ver	ур	oor				
0	excel excel						good good		under					++	-	+			1		y p poc	oor				
											exc	elle	nt	×		×										
		De			DI			R				goo	bd			Х			(C				Ν		
	++	+	—	++	+	—	++	+	——			ро	or				×			m	h	++	+	—		
conventional			Х		\times			\times		×					IX			_		\times		×	\times			
front-wheel		×				×	×	\times		×				×	×			\times	×				\times			
rear-wheel	×	\times		×	\times				×		\times					×			\times				\times			
mid-engine	×	×		×	\times			\times				\times				×	×		×					\times	×	
all-wheel	×	\times		\times	×			×					×		\times		•	1	7	•	×	•		×	E.	996

A detailed description is given in the following definition, for which we first introduce an abbreviation: The attribute set of the derived context is the disjoint union of the attribute sets of the scales involved. In order to make sure that the sets are disjoint, we replace the attribute set of the scale S_m by

$$\dot{M}_m := \{m\} \times M_m.$$

Def.: If (G, M, W, I) is a many-valued context and $\mathbb{S}_m, m \in M$ are scale contexts, then the *derived context with respect to plain scaling* is the context (G, N, J) with

$$N := \bigcup_{m \in M} \dot{M}_m,$$

and

$$gJ(m,n) :\iff m(g) = w \text{ and } wI_m n.$$

The formal definition of a context permits turning relations originating from any domain into contexts and examining their concept lattices, i.e., even contexts where an *interpretation* of the sets G and M as "objects" or "attributes" appears artificial.

This is the case with many contexts from mathematics, and in this way we obtain concept lattices which often have structural properties occurring very rarely with empirical data sets.

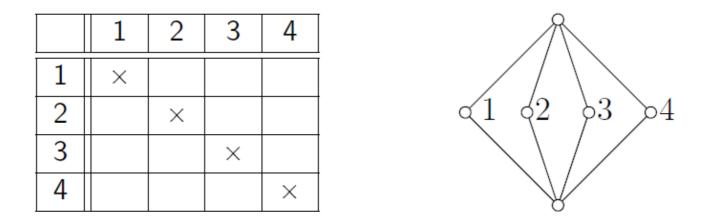
Nevertheless, these contexts are also of great importance for data analysis. They can be used for example, as "ideal structures" or as scales for the scaling introduced before.

The scales which are used by far most frequently, the *elementary scales* will be introduced now.

We will use the abbreviation $\mathbf{n} := \{1, \ldots, n\}$.

Nominal Scales: $\mathbb{N}_n := (\mathbf{n}, \mathbf{n}, =)$

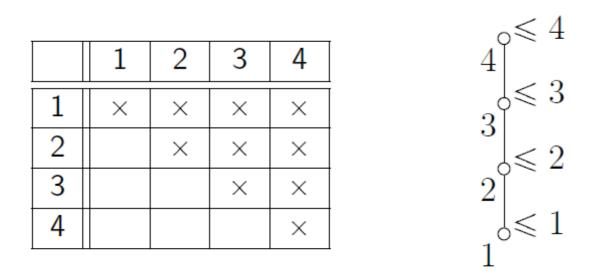
Nominal scales are used to scale attributes, the values of which *mutually exclude* each other. If an attribute, for example, has the values {*masculine, feminine, neuter*}, the use of a nominal scale suggests itself. We thereby obtain a *partition* of the objects into extents. In this case, the classes correspond to the values of the attribute.



The Nominal Scale \mathbb{N}_4 .

Ordinal Scales: $\mathbb{O}_n := (\mathbf{n}, \mathbf{n}, \leqslant)$

Ordinal scales scale many-valued attributes, the values of which are ordered and where each value implies the weaker ones. If an attribute has for instance the values {loud, very loud, extremely loud} ordinal scaling suggests itself. The attribute values then result in a chain of extents, interpreted as a hierarchy.

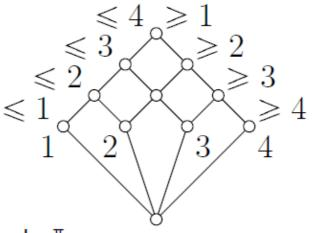


The Ordinal Scale \mathbb{O}_4 .

Interordinal Scales: $\mathbb{I}_n := (\mathbf{n}, \mathbf{n}, \leqslant) \mid (\mathbf{n}, \mathbf{n}, \gtrless)$

Questionnaires often offer opposite pairs as possible answers, as for example *active-passive*, *talkative-taciturn*, etc., allowing a choice of intermediate values. In this case, we have a *bipolar* ordering of the values. This kind of attributes lend themselves to scaling by means of an interordinal scale. The extents of the interordinal scale are precisely the intervals of values, in this way, the *betweenness relation* is reflected conceptually.

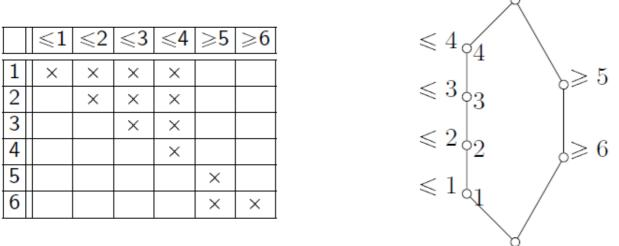
	$\leqslant 1$	≦2	≦3	\leqslant 4	$\geqslant 1$	$\geqslant 2$	≥3	\geqslant 4
1	×	×	×	×	×			
2		×	×	×	×	×		
3			×	×	×	×	×	
4				×	×	\times	×	\times



The Interordinal Scale \mathbb{I}_4 .

Biordinal Scales: $\mathbb{M}_{n,m} := (\mathbf{n}, \mathbf{n}, \leq) \cup (\mathbf{m}, \mathbf{m}, \geq)$

Colloquially we often use opposite pairs not in the sense of an interordinal scale, but simpler: each object is assigned one of the two poles, allowing graduations. The values {*very low, low, loud, very loud*} for example suggest this way of scaling: *loud* and *low* mutually exclude each other, *very loud* implies *loud, very low* implies *low*. We also find this kind of *partition with a hierarchy* in the names of the school marks: an *excellent* performance obviously is also *very good, good,* and *satisfactory*, but not *unsatisfactory* or a *fail*.



The Biordinal Scale $\mathbb{M}_{4,2}$.

The **Dichotomic Scale:** $\mathbb{D} := (\{0, 1\}, \{0, 1\}, =)$

The dichotomic scale constitutes a special case, since it is isomorphic to the scales \mathbb{N}_2 amd $\mathbb{M}_{1,1}$ and closely related to \mathbb{I}_2 . It is frequently used to scale attributes with the values of the kind {*yes, no*}.



The Dichotomic Scale \mathbb{D} .

A special case of plain scaling which frequently occurs is the case that all many-valued attributes can be interpreted with respect to the same scale or family of scales. Thus we speak of a *nominally scaled context*, if all scales S_m are nominal scales, etc.

We call a many-valued context *nominal*, if the nature of the data suggests nominal scaling; a many-valued context is called an *ordinal context* if for each attribute the set of values is ordered in a natural way.

Elementary Scales: Example "Forum Romanum"

	Forum Romanum	В	GB	М	Ρ
1	Arch of Septimus Severus	*	*	**	*
2	Arch of Titus	*	**	**	
3	Basilica Julia			*	
4	Basilica of Maxentius	*			
5	Phocas column		*	**	
6	Curia				*
7	House of the Vestals			*	
8	Portico of Twelve Gods		*	*	*
9	Temple of Antonius and Fausta	*	*	***	*
10	Temple of Castor and Pollux	*	**	***	*
11	Temple of Romulus		*		
12	Temple of Saturn			**	*
13	Temple of Vespasian			**	
14	Temple of Vesta		**	**	*

Example of an ordinal context: Ratings of monuments on the Forum Romanum in different travel guides (B = Baedecker, GB = Les Guides Bleus, M = Michelin, P = Polyglott). The context becomes ordinal through the number of stars awarded. If no star has been awarded, this is rated zero.

Elementary Scales: Example "Forum Romanum"

	Forum Romanum	В	G	B		М		GB
		*	*	**	*	**	***	*
1	Arch of Septimus Severus	×	×		×	×		×
2	Arch of Titus	×	×	×	×	×		
3	Basilica Julia				\times			
4	Basilica of Maxentius	×						
5	Phocas column		\times		\times	×		
6	Curia							\times
7	House of the Vestals				×			
8	Portico of Twelve Gods		\times		×			\times
9	Temple of Antonius and Fausta	×	\times		\times	×	\times	\times
10	Temple of Castor and Pollux	×	×	×	×	×	\times	\times
11	Temple of Romulus		\times					
12	Temple of Saturn				×	×		\times
13	Temple of Vespasian				×	×		
14	Temple of Vesta		\times	×	×	×		×

